

24-V DC Power Supply Module

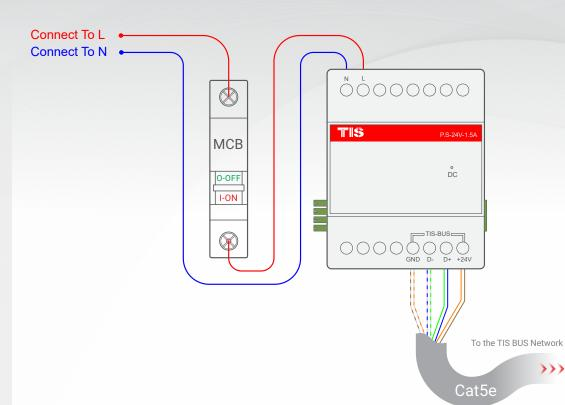
Product Diagrams V 1.1

Model: P.S-24V-1.5A









Cat5e connection

1.5 mm Electric Cable

1.5 mm Electric Cable

GND(white-orange)&(white-brown)

D-(white-green)&(white-blue)

D+(blue-green)

+24V(brown-orange)

Figure 1: P.S-24V-1.5A Configuration Diagram

24-V DC Power Supply Module Model: P.S-24V-1.5A



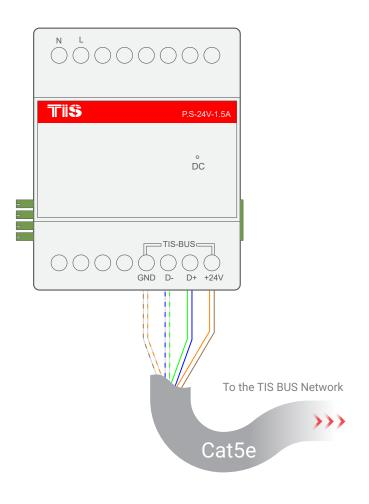


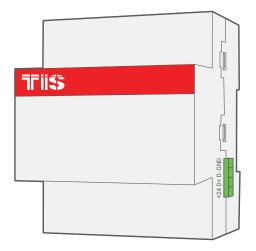


Figure 2: Module's Bus Connection Color Coding



24-V DC Power Supply Module Model: P.S-24V-1.5A








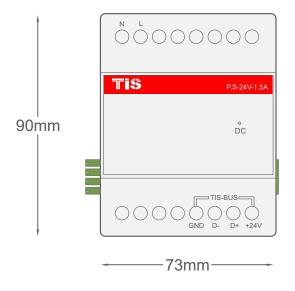


Figure 3: DIN-Rail Bus Module Configuration Diagram

24-V DC Power Supply Module Model: P.S-24V-1.5A







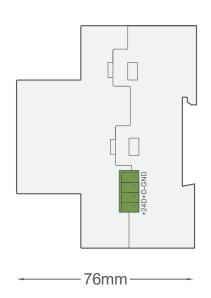


Figure 4: Module's Dimensions

