

4-Gang Touch Panel

Product Diagrams V 1.1

Model: TER-4G-A







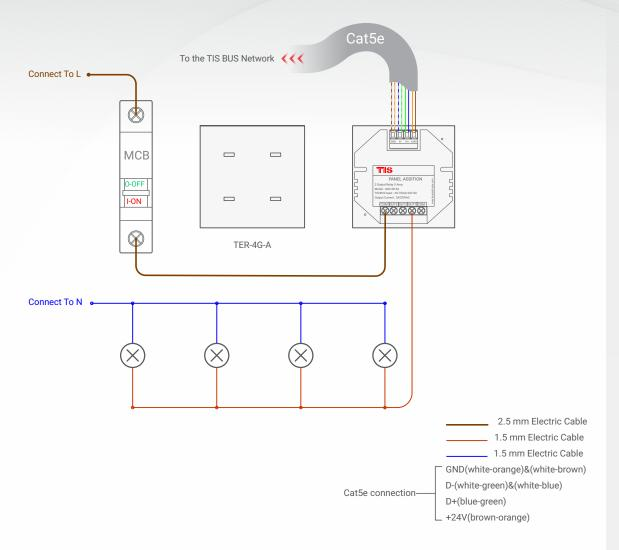
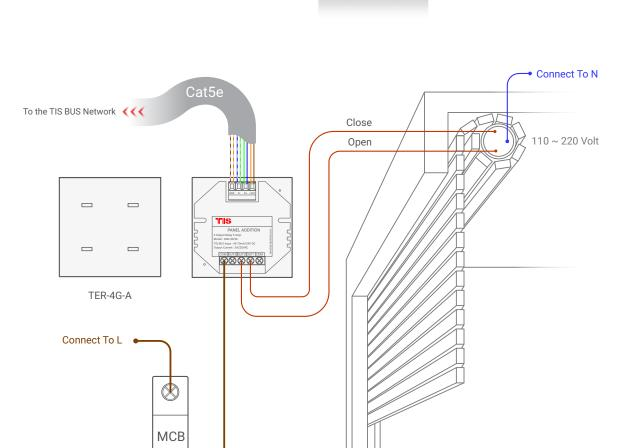


Figure 1: TER-4G-A & ADD-3R-5A Lights Connection Diagram

4-Gang Touch Panel Model: TER-4G-A







2.5 mm Electric Cable 1.5 mm Electric Cable 1.5 mm Electric Cable GND(white-orange)&(white-brown) D-(white-green)&(white-blue) Cat5e connection-D+(blue-green) \_ +24V(brown-orange)

Figure 2: TER-4G-A & ADD-3R-5A Motors Connection Diagram

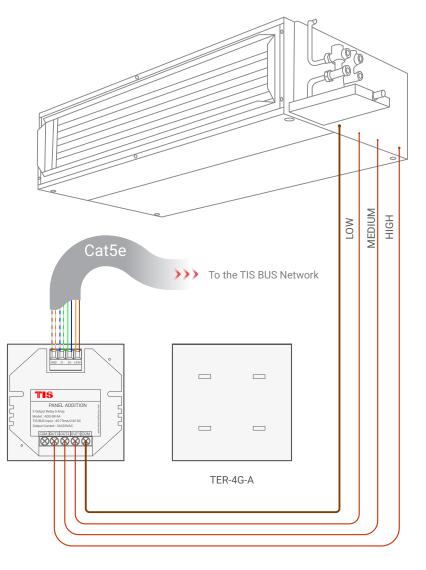


0-OFF I-ON

4-Gang Touch Panel Model: TER-4G-A







2.5 mm Electric Cable 1.5 mm Electric Cable \_ 1.5 mm Electric Cable GND(white-orange)&(white-brown) D-(white-green)&(white-blue) Cat5e connection-D+(blue-green) +24V(brown-orange)

Figure 3: TER-4G-A & ADD-3R-5A FCU Connection Diagram



TIS Logo is a Registered Trademark of Texas Intelligent System LLC in the United States of America. This company takes TIS Control Ltd. in other countries. All of the Specifications are subject to change without notice.

SUITE# 610. 860 NORTH DOROTHY DR RICHARDSON TX 75081.USA

RM 1502-p9 Easey CommBldg 253-261 Hennessy Rd Wanchai Hong Kong

4-Gang Touch Panel Model: TER-4G-A





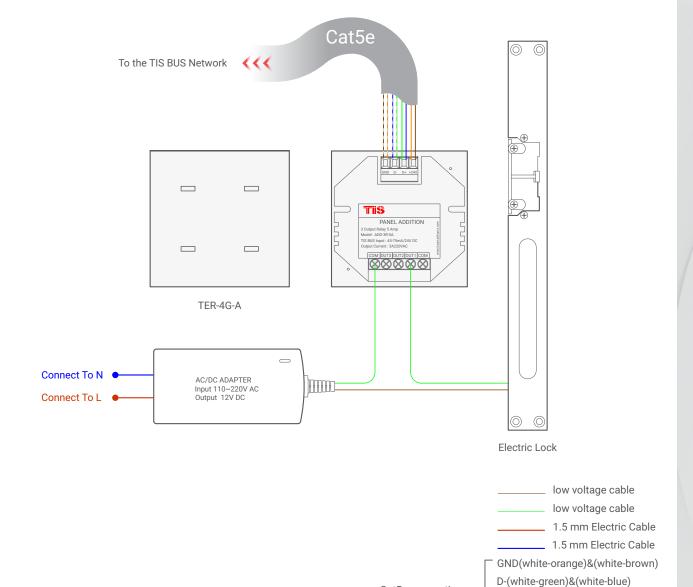


Figure 4: TER-4G-A& ADD-3R-5A Electric Lock Connection Diagram



TIS Logo is a Registered Trademark of Texas Intelligent System LLC in the United States of America. This company takes TIS Control Ltd. in other countries. All of the Specifications are subject to change without notice.

D+(blue-green) +24V(brown-orange)

Cat5e connection-

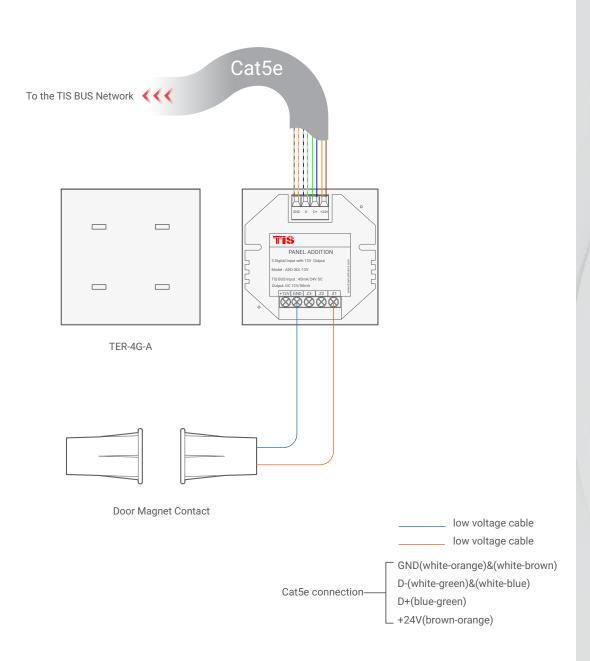
SUITE# 610. 860 NORTH DOROTHY DR RICHARDSON TX 75081.USA

RM 1502-p9 Easey CommBldg 253-261 Hennessy Rd Wanchai Hong Kong

4-Gang Touch Panel Model: TER-4G-A











RICHARDSON TX 75081.USA

4-Gang Touch Panel Model: TER-4G-A





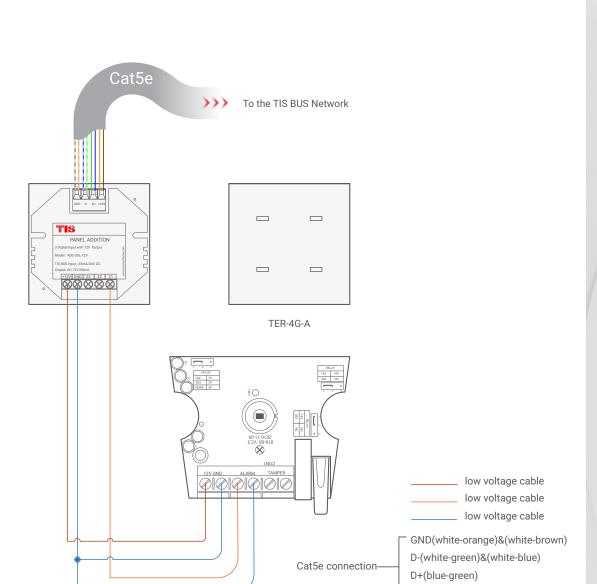


Figure 6: TER-4G-A & ADD-3DL-12V 3rd Party Sensor Connection Diagram

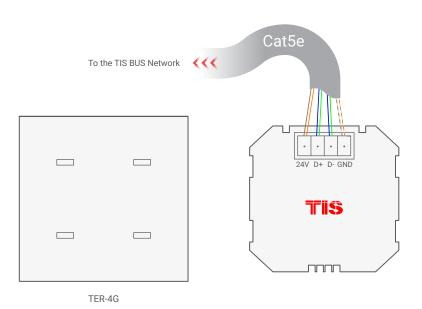


+24V(brown-orange)

4-Gang Touch Panel Model: TER-4G-A







GND(white-orange)&(white-brown) D-(white-green)&(white-blue) Cat5e connection-D+(blue-green) +24V(brown-orange)

Figure 7: TER-4G Connection Diagram



4-Gang Touch Panel Model: TER-4G-A





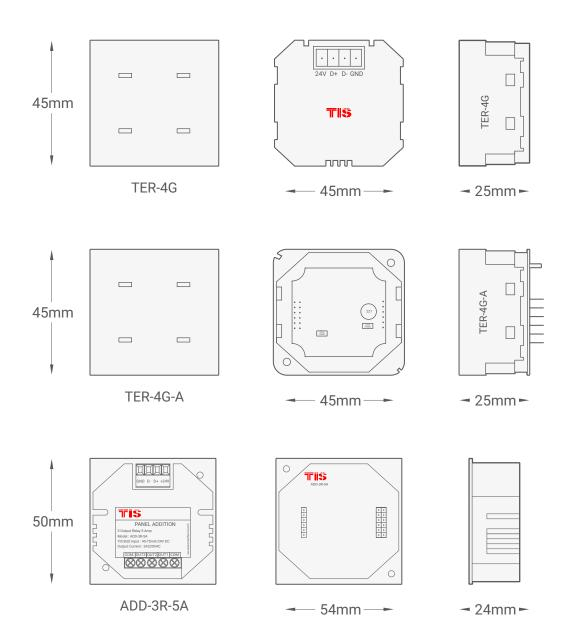


Figure 8: Module's Dimension Diagram

